

Connect with us! We'd love to hear from you:



This brochure does not constitute an offer by Bailey Caravans Ltd (Bailey). Bailey reserves the right to alter specifications and prices as market and supply conditions demand. Your Bailey retailer will confirm all specification details prior to you making your purchasing decision. E. & O. E. Bailey retailers sell our products of their own choice and not as agents of Bailey. Accordingly they have no authority to bind Bailey or to make any representation or undertaking whatsoever on behalf of Bailey. All household items illustrated in this brochure are used to enhance photography and are for display purposes only. They are not supplied with your motorhome. Photographic colour reproduction is subject to the limitations of the production process.

Photography: Alan Bond | Photography Locations: Chew Valley Lake, Bude, Ogmore-by-Sea and Wells | Printed February 2019



Looking for more information? Find everything you need to know at www.baileyofbristol.co.uk Freedom to enjoy the roads and the countryside too!

ALLIANCE

YOUR HOLIDAY

Bailey have been making leisure vehicles for over 70 years, so we know how to get the most out of each and every vehicle we lovingly build.

> We understand that getting away in your motorhome brings you freedom like no other, and provides long lasting memories to cherish with the ones you love. So whether you'll spend a month travelling, a night in a city or a week away, you'll always be able to have your holiday your way, in a Bailey Motorhome.

JOIN THE If you're **already** an owner.



Once you've purchased a Bailey you're already part of an exclusive club. So why not go one step further and join the real thing?

The Bailey Owners Club is completely independent from Bailey of Bristol and is designed to help people get the best out of their Bailey caravan or motorhome. There are members all over the world and there's even a 'Little Bees' section for younger caravanners!

Join the club and you'll receive invitations to low-cost weekend events and rallies across the UK, often at exclusive venues. Plus discounts on longer holidays in the UK and abroad, as well as online to come and tour the Bailey factory to meet the people who created your motorhome.





What makes a Baliey so unique?	2	A
Which motorhome suits you?	3	l т
Advance	4	Ν
Alliance	16	E
Autograph	28	ŀ
A little bit about Bailey	40	J

Alu-Tech means you can	41
Tested to the limit	42
Manufacturing in Bristol	44
Bailey parts and accessories	46
How to buy a Bailey	48
Join the club	49



WHAT MAKES A BAILEY SO UNIQUE?

Double glazed opening sky view over cab window

BAILEY

Alu-Tech Bodyshell construction improves resistance

The fully specified **Peugeot Boxer cab** has air-con,

he Peugeot Euro 6 130bhp/160bhp Boxer engine vith 6-speed manual gear box provides superior

Il our motorhomes comply with current **British and European Health and Safety standards** to provide yo

GRP cloaked outer skin provides greater impact

nermal insulation (grade III) in cold chamber testing

ecific) **heating and water systems** combined with narket leading Alu-Tech insulation to keep you


Ultra-low profile AL-KO AMC chassis creates a lowe

We were the first leisure vehicle company to **crash** test our vehicles during development. As a result ou

itted with a **premium leisure battery** as standard fo

Large capacity fresh water tanks (90L+) and waste vater tanks (95L+) give you the freedom to travel for

Our handy comparison table helps you choose the right model, so that you can enjoy your holiday, your way!



Choices, choices WHICH MOTORHOME SUITS YOU?



WEIGHT UP TO 3,500kg WEIGHT UP TO 3,500kg WEIGHT UP TO 4,250kg

² **ት**ትትት የተከተቀቀ የ



100 -



YOUR ADVANCE your everyday...

The Advance is a range of lightweight, spacious, and well-equipped, yet affordable vehicles perfect for people looking to commit to their first new motorhome purchase. Featuring a model under six metres long, the Advance is small enough to manoeuvre through country lanes and city roads alike, while large enough for you to take everything you need.

> With the Advance range offering nine different layouts with travel seats and berths for two to six people, you'll be spoiled for choice when it comes to picking the perfect motorhome for you.

All models are built using a well-specified Peugeot cab and are built on a 3500kg chassis to make them suitable for anybody holding a full UK driving licence.

With comfort and convenience aplenty, you'll wonder how you travelled any other way. With clever design touches and modern interiors, the Advance takes style to the next level.

9 LAYOUTS

2-6 TRAVEL SEATS

3500KG CHASSIS



ADVANCE



NEW LED over locker lighting

Heki roof lights throughout

NEW Italian design locker doors with a high gloss finish and wide domestic style handles

NEW 'Eucalyptus' furniture finish

80AH leisure battery, to give greater independence away from mains power

NEW double glazed opening sky view over cab window with blind













ADVANCE

- **NEW** fully equipped washroom with fully lined 'Granite Stone' effect shower cubicle
- **NEW** branded 800 watt microwave oven
- **NEW** design over cab storage pockets
- **NEW** Thetford Triplex combination oven and grill with 3 gas burner hob



Soaking up SCENERY FROM COAST TO CITY.





NEW cab air conditioning

 \approx

 \bigcirc

₩₽.

NEW cab cruise control

Fully adjustable upholstered driver and passenger seats

NEW 'Hampstead' soft furnishings

95 litre on-board fresh water tank

NEW Truma combi 4E heating system

Great drivability with AL-KO AMC chassis

NEW USB sockets in directional spotlights





VEHICLE CONSTRUCTION

PEUGEOT BOXER CAB

- Peugeot fully compliant Euro 6 Boxer Cab supplied with a 3 year / 100,000 mile warranty & 36 months Peugeot European assist cover
- Peugeot 2.0 Blue Hdi (High Pressure Direct Injection) 130 BHP engine Engine immobiliser with 6-speed manual gear box
- 'Glacier' white cab with colour coded bumpers
- Premium branded tyres with tyre pressure sensors
- Remote central locking for cab door
- **NEW** battery isolator

CONSTRUCTION

- Ultra-low profile AL-KO AMC Chassis
- AL-KO AMC Chassis prepared for towbar fitment
- Alu-Tech bodyshell habitation area
- Supplied with a 6-year transferable bodyshell integrity warranty and a 3-year transferable manufacturer's components warranty*
- 4-year transferable extension to bodyshell integrity warranty available as a cost option (making 10 years in total)*
- 3-year transferable extension to manufacturer's component warranty available as a cost option (making 6 years in total)*
- BS EN-1646-1 Grade III classification for heating and thermal insulation
- European Whole Vehicle Type Approval
- Structural interlocking aluminium extrusion external framework with no external fixing points for additional strength and rigidity
- Upper body panels manufactured using superior bead application laminating technology for a stronger more consistent bond
- Upper body panels built using a timber free construction, incorporating a composite plastic internal skeleton, a high density polystyrene insulation and a GRP inner wall lining
- Upper body panels cloaked in a single sheet impact resistant GRP outer skin for extra durability
- Strengthened floor panel with GRP underside protection

- Electric cab windows & heated wing mirrors with direction indicators
- Variable power steering
- **NEW** Electronic Stability Program (ESP)
- Anti-lock braking system (ABS)
- **NEW** cab air conditioning and cruise control
- **NEW** driver and front passenger airbags
- **NEW** fully upholstered driver and passenger Captain's seats with twin armrests and integrated headrests
- **NEW** concertina windscreen and side window blinds
- EXTERIOR FEATURES
- **NEW** single piece highline rear bumper
- **NEW** design rear light clusters
- **NEW** side skirts
- **NEW** door and wheel spats
- Dometic slim line flush fit habitation door with a gas-strut assisted mechanism for smooth operation
- **NEW** low level door step with non-slip mat and grab handle (model specific)
- **NEW** electronic push button controlled, easy access slide out step (59-2)
- **NEW** design aerodynamically profiled double glazed Polyplastic opening windows throughout
- **NEW** double glazed opening sky view over cab window with blind
- Mini Heki roof light located over front lounge and kitchen (model specific)
- Midi Heki roof light located over rear lounge or bedroom
- Retractable flyscreens and blinds to all principal windows
- Splash proof retractable blinds for kitchen and washroom windows
- Centrally mounted exterior gas locker compartment

- **NEW** DAB Radio with Bluetooth connectivity
- **NEW** DAB Antenna mounted in passenger door mirror
- Two 12v sockets and USB connection point in storage locker
- Twin cup holders
- **NEW** design over cab storage pockets





- Propane/Butane en-route gas 30mb regulator in gas locker compartment
- Underbed storage area with exterior access door (74-2, 74-4, 76-2, 76-4, 76-2T, 76-4T)
- Underbunk storage area with exterior access door (59-2, 66-2)
- Exterior 230v power inlet
- **NEW** fixing points for rear mounted cycle rack
- Diffuser at base of rear bumper for optional towbar fitment



- Dedicated under floor leisure battery storage locker • **NEW** contemporary Italian design high gloss dual finish overhead lockers with wide domestic style handles • **NEW** electrical control panel with phone shelf
- storage and domestic metal hinges
- **NEW** 'Basalt stone' finish kitchen and worktop laminate
- 76-4T. 70-6)
- **NEW** domestic standard kitchen units featuring durable worktop surfaces and drawers with positive catches

- 76-4, 76-2T, 76-4T)

- 74-4, 76-2, 76-4, 76-2T, 76-4T)
- 74-4, 76-2, 76-4)
- sprung base (70-6)
- Free standing table with dedicated storage (59-2, 66-2, 74-2, 76-2, 76-2T) NEW dual fuel 4kw gas and 1.8kw electric power sources • **NEW** Whale Hi-Flo on-board water pump • Wall mounted table with dedicated storage (74-4, 76-4, 76-4T, 70-6)

- Foam filled double bed mattresses (74-2, 74-4, 76-2, 76-4)
- Foam filled single bed mattress on a sprung base (76-2T, 76-4T)
- co-ordinating curtains
- Textured finish durable floor vinyl
- NEW 'Chocolate Brown' split section loose fit drop in carpets (35oz pile density)

*Terms and conditions apply. Please visit www.baileyofbristol.co.uk for more information.

- **NEW** Bailey 'Eucalyptus' furniture finish
- **NEW** design aircraft style overhead locker system with split level
- NEW drop-down kitchen worktop extension (66-2, 74-2, 74-4, 76-27)
- **NEW** satin finish kitchen drawer fascias
- Premium quality fixtures and fittings in polished chrome finish
- Slide out bed boxes for easy bed make up (59-2, 66-2, 74-2, 74-4, 76-2,
- Roller slat mechanism for easy bed make up (70-6)
- Sprung beech bed box tops for additional comfort
- Deep-fill bed boxes with enhanced storage capacity (59-2, 66-2, 74-2,
- Fixed double beds with gas strut assisted opening mechanism (74-2,
- Automatically operated ceiling mounted drop down double bed with
- **NEW** foam filled upholstery with quality fabrics and high density filling
- Foam filled double bed mattress on a sprung base (70-6)
- **NEW** 'Hampstead' soft furnishings with two scatter cushions and



ELECTRICAL SYSTEM

- 80 ampere/hour premium leisure battery
- 12v ambient and task lighting fittings throughout
- **NEW** ambient over locker lighting
- 12v shower cubicle lighting
- 230v power supply with up to four interior sockets
- NEW USB sockets
- TV station with 230v/12v/aerial socket
- Domestic style consumer unit with dedicated access door
- Switch mode battery charger with 20 amp output
- RCD/MCD protection for mains electric system
- 25 metre mains connecting lead
- Pre-wired for satellite and aerial connection (retailer fit)
- Pre-wired for rear view camera (retailer fit)

WATER AND HEATING SYSTEMS

- NEW Truma combi 4E heating system with combined water and room heating
- **NEW** user-friendly digital control panel with adjustable fan and water boost functions
- Pressurised hot and cold fresh water system
- Rigid pipe waste plumbing system
- **NEW** 95 litre on-board fresh water tank with baffles and level sensor
- 93.5 litre external waste water tank with baffles and level sensor
- Thetford C-260 cassette toilet with integrated header tank
- Shower with ceramic ball mixer tap and Ecocamel shower head

- **NEW** 'Granite Stone' finish fully lined shower cubicle with concertina partition door (59-2, 66-2, 76-2, 76-4, 76-2T, 76-4T)
- **NEW** 'Granite Stone' finish fully lined shower cubicle with concertina partition door (59-2, 66-2, 76-2, 76-4, 76-2T, 76-4T)

ADVANCE

- Washroom hand basin with ceramic ball mixer tap (66-2)
- **NEW** design washroom basin with ceramic ball mixer tap (74-2, 74-4, 76-2, 76-4, 76-2T, 76-4T, 70-6)

KITCHEN EQUIPMENT

- **NEW** Dometic 95 litre refrigerator with detachable freezer compartment
- **NEW** Thetford Triplex combination oven and grill with 3 gas burner hob
- **NEW** glass heat shield (59-2, 70-6)
- **NEW** branded 800 watt microwave oven
- **NEW** stainless steel square kitchen sink with mixer tap, washing up bowl, drainer and chopping board

SAFETY AND SECURITY

- AL-KO outriggers fitted to AMC chassis for enhanced floor strength
- 3-point seat belts on all designated travelling seats (74-4, 76-4, 76-4T, 70-6)
- Steel frame seat base supports for all travelling seats (74-4, 76-4, 76-4T, 70-6)
- Steel framed seat base tops with velcro base cushion fastenings for all designated travelling seats (74-4, 76-4, 76-4T, 70-6)
- Steel framed structural bulkhead to support rear-facing designated travelling seats (70-6)
- 'Fix and Go' tyre repair kit
- Smoke alarm and carbon monoxide alarm

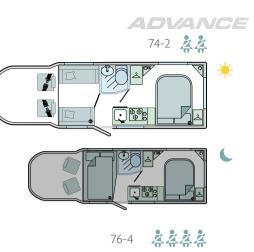
OPTIONAL EXTRAS

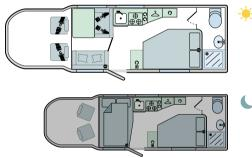
• Bespoke motorhome bedding sets to co-ordinate with soft furnishings (model specific)

	59-2	66-2	74-2	74-4	76-2	76-4	76-2T	76-4T	70-6
Cab	Peugeot Cab (White)	Peugeot Cab (White)							
Peugeot Engine	130bhp/1997cc	130bhp/1997cc							
Engine Power	130bhp @ 3750rpm	130bhp @ 3750rpm							
Engine Torque	350Nm @ 1750rpm	350Nm @ 1750rpm							
Roof Profile	Low Profile								
Chassis	AL-KO AMC	AL-KO AMC							
Thermal Insulation Grade	3	3	3	3	3	3	3	3	3
Designated Travelling Seats	2	2	2	4	2	4	2	4	6
Berths	2	2	4	4	4	4	4	4	6
Overall Body Length	5.985m/19'8"	6.593m/21'8"	7.397m/24'3"	7.397m/24'3"	7.571m/24'10"	7.583m/24'10"	7.571m/24'10"	7.583m/24'10"	6.955m/22'10"
Overall Cab Width^	2.489m/8'2"	2.489m/8'2"							
Overall Habitation Width*	2.280m/7'6"	2.280m/7'6"							
Overall Height	2.755m/9'0"	2.755m/9'0"							
Tyre Sizes	215/70 R15 CP	215/70 R15 CP							
MTPLM	3500kg	3500kg							
MRO	2630kg	2700kg	2805kg	2850kg	2800kg	2845kg	2942kg	2907kg	2890kg
Total User Payload	870kg	800kg	695kg	650kg	700kg	655kg	558kg	593kg	610kg
Max Rec. Braked Trailer Wgt	2000kg	2000kg							
Gross Train Weight	5500kg	5500kg							
Fresh Water Tank	95L	95L							
Waste Water Tank	93.5L	93.5L							
Gas Locker Capacity**	2 x 6kg	2 x 6kg							
N/S Front Single [†]	-	1.84m x 0.74m (6'1" x 2'5")	-	-	-	-	-	-	-
O/S Front Single [†]	-	1.84m x 0.74m (6'1" x 2'5")	-	-	-	-	-	-	-
Front Double [†]	2.08m x 1.34m (6'10" x 4'5")	2.09m x 1.84m (6'10" x 6'1")	2.09m x 1.30m (6'11" x 4'3")	2.10m x 1.30m (6'11" x 4'3")	2.09m x 1.30m (6'11" x 4'3")	2.10m x 1.30m (6'11" x 4'3")	2.09m x 1.30m (6'11" x 4'3")	2.10m x 1.30m (6'11" x 4'3")	1.82m x 1.01m (6'0'' x 3'4'
Rear Double [†]	-	-	1.85m x 1.39m (6'1" x 4'7")	1.85m x 1.39m (6'1" x 4'7")	1.93m x 1.35m (6'4" x 4'5")	1.93m x 1.35m (6'4" x 4'5")	-	-	1.53m x 2.09m (5'0'' x 6'1
Rear N/S Single	-	-	-	-	-	-	1.93m x 0.75m (6'3" x 2'4")	1.93m x 0.75m (6'3" x 2'4")	-
Rear O/S Single	-	-	-	-	-	-	1.80m x 0.75m (5'9" x 2'4")	1.80m x 0.75m (5'9" x 2'4")	-
Drop Down Double***†	-	-	-	-	-	-	-	-	1.81m x 1.21m (5'11" x 4'0"

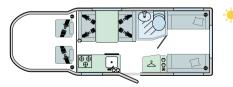
COMPARE OUR MOTORHOMES ONLINE

Rent Harman Harris

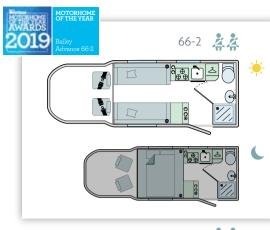




70-6 **XXXXXX**

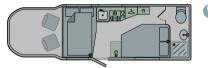






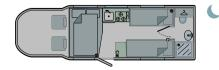


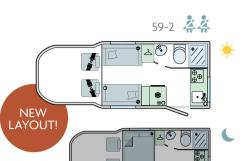






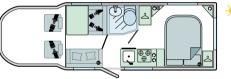


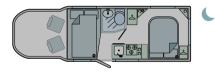




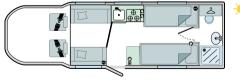


.











Freedom.

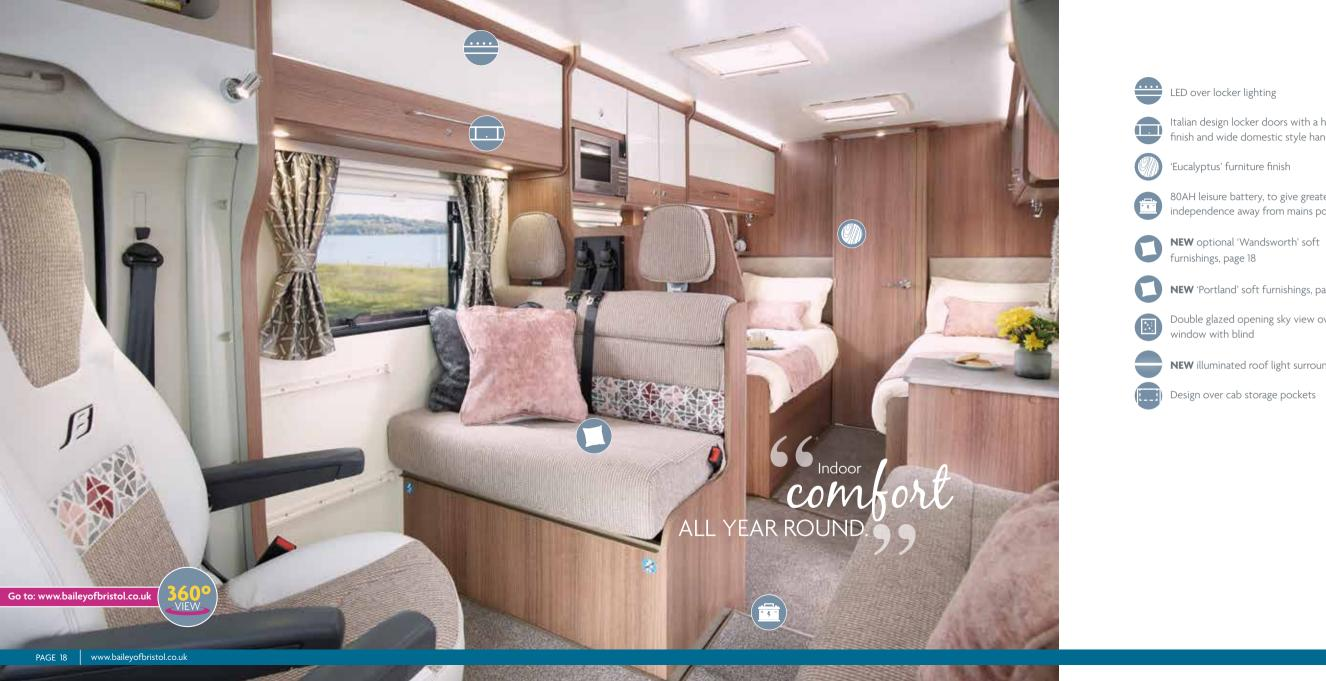
Offering the perfect balance of comfort, style, practicality and value, the Alliance is the perfect vehicle to discover new horizons and experience the freedom to go anywhere. Agile and well proportioned, this versatile range includes a model under six metres long enabling you to be as comfortable driving in and around town, as you are on the open road.

With seven layouts in the line-up and travel seats and berths for two to six people, this motorhome range offers something for everyone whether you travel alone, in a couple or as part of a family.

All models are powered by the latest Peugeot engine and have a fully specified cab offering you enhanced comfort and practicality. Built on a 3500kg chassis, these stylish motorhomes can be driven by anyone holding a full UK driving license.

Alliance offers all the comforts of a great motorhome as well as additional features that make journeying that little bit extra special.





Alliance

Italian design locker doors with a high gloss finish and wide domestic style handles

'Eucalyptus' furniture finish

80AH leisure battery, to give greater independence away from mains power

NEW optional 'Wandsworth' soft

NEW 'Portland' soft furnishings, page 19

Double glazed opening sky view over cab window with blind


NEW illuminated roof light surround











Alliance

Fully equipped washroom with fully lined 'Granite Stone' effect shower cubicle

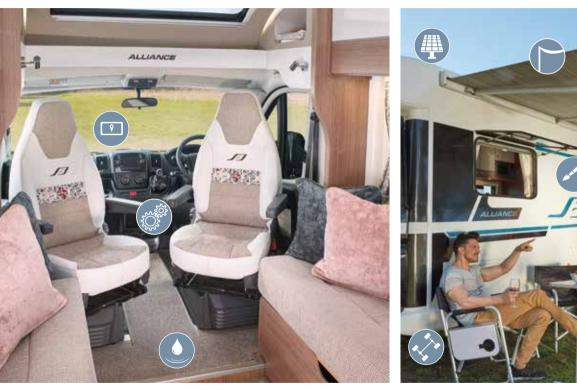
Thetford Triplex combination oven and grill with 3 burner hob

NEW 'Natural Slate' finish kitchen and worktop laminate with matching kitchen splashback


Fully adjustable upholstered driver and passenger seats











1



- 76-2T, 76-4T)

 - Foam filled upholstery with quality fabrics and high density filling • Foam filled bed mattresses (76-2, 76-4, 76-2T, 76-4T)

 - Foam filled double bed mattress on a sprung base (70-6)
 - NEW standard 'Portland' soft furnishings with four scatter cushions and co-ordinating curtains
 - **NEW** optional 'Wandsworth' soft furnishings with four scatter cushions and co-ordinating curtains

CONSTRUCTION • Ultra-low profile AL-KO AMC Chassis

VEHICLE CONSTRUCTION

engine with 6-speed manual gear box

Remote central locking for cab door

• **NEW** 'Graphite' cab with colour coded bumpers

• Premium branded tyres with tyre pressure sensors

PEUGEOT BOXER CAB

Battery isolator

- AL-KO AMC Chassis prepared for towbar fitment
- Alu-Tech bodyshell habitation area
- Supplied with a 6-year transferable bodyshell integrity warranty and a 3-year transferable manufacturer's components warranty*

• Peugeot fully compliant Euro 6 Boxer Cab supplied with a 3 year /

100,000 mile warranty & 36 months Peugeot European assist cover

• **NEW** Peugeot 2.0 Blue Hdi (High Pressure Direct Injection) 160bhp

- 4-year transferable extension to bodyshell integrity warranty available as a cost option (making 10 years in total)*
- 3-year transferable extension to manufacturer's component warranty available as a cost option (making 6 years in total)*
- BS EN-1646-1 Grade III classification for heating and thermal insulation
- European Whole Vehicle Type Approval
- Structural interlocking aluminium extrusion external framework with no external fixing points for additional strength and rigidity
- Upper body panels manufactured using superior bead application laminating technology for a stronger more consistent bond
- Upper body panels built using a timber free construction, incorporating a composite plastic internal skeleton, a high density polystyrene insulation and a GRP inner wall lining
- Upper body panels cloaked in a single sheet impact resistant GRP outer skin for extra durability
- Strengthened floor panel with GRP underside protection

- Electric cab windows & heated wing mirrors with direction indicators Concertina windscreen and side window blinds
- Variable power steering
- Electronic Stability Program (ESP)
- Anti-lock braking system (ABS)
- Engine immobiliser
- Cab air conditioning and cruise control
- Driver and front passenger airbags
- Fully upholstered driver and passenger Captain's seats with twin armrests and integrated headrests
- **NEW** Peugeot Sat Nav system
- EXTERIOR FEATURES
- Single piece highline rear bumper
- Design rear light clusters
- Side skirts
- Door and wheel spats
- **NEW** Fiamma F45S wind-out awning
- Dometic slim line flush fit habitation door with window, blind and bin plus a gas-strut assisted mechanism for smooth operation
- Low level door step with non-slip mat and grab handle (model specific)
- Electronic push button controlled, easy access slide out step (59-2)
- Aerodynamically profiled double glazed Polyplastic opening windows throughout
- Double glazed opening sky view over cab window with blind
- Mini Heki roof light located over front lounge and kitchen (model specific)
- Midi Heki roof light located over rear lounge or bedroom
- Retractable flyscreens and blinds to all principal windows
- Splash proof retractable blinds for kitchen and washroom windows
- Centrally mounted exterior gas locker compartment
- Propane/Butane en-route gas 30mb regulator in gas locker compartment

- Branded DAB Radio with Bluetooth connectivity
- DAB Antenna mounted in passenger door mirror
- Two 12v sockets and USB connection point in storage locker
- Twin cup holders

76-2T, 76-4T)

• Exterior 230v power inlet

• Fixing points for rear mounted cycle rack

• Over cab storage pockets





• Underbed storage area with exterior access door (76-2, 76-4,

• Underbunk storage area with exterior access door (59-2, 66-2)

• Diffuser at base of rear bumper for optional towbar fitment





- - domestic metal hinges
 - kitchen splashback
 - Drop-down kitchen worktop extension (66-2, 70-6, 76-2T, 76-4T)
 - and drawers with positive catches
 - **NEW** illuminated roof light surround
 - Satin finish kitchen drawer fascias

 - 76-4T)
 - Roller slat mechanism for easy bed make up (70-6)

 - 76-4, 76-2T, 76-4T)

 - sprung base (70-6)
 - Free standing table with dedicated storage (59-2, 66-2, 76-2, 76-2T)

INTERIOR FEATURES

FURNITURE AND SOFT FURNISHINGS

- Bailey 'Eucalyptus' furniture finish
- Contemporary Italian design high gloss dual finish overhead lockers with wide domestic style handles
- Aircraft style overhead locker system with split level storage and
- NEW 'Natural slate' finish kitchen and worktop laminate with matching
- Domestic standard kitchen units featuring durable worktop surfaces
- Premium quality fixtures and fittings in polished chrome finish
- Slide out bed boxes for easy bed make up (59-2, 66-2, 76-2, 76-4, 76-2T,
- Sprung beech bed box tops for additional comfort
- Deep-fill bed boxes with enhanced storage capacity (59-2, 66-2, 76-2
- Fixed beds with gas strut assisted opening mechanism (76-2, 76-4,
- Automatically operated ceiling mounted drop down double bed with
- Wall mounted table with dedicated storage (76-4, 76-4T, 70-6)

- Textured finish durable floor vinvl
- **NEW** 'Pebble Shore' Split section loose fit drop in carpets (35oz pile density)

SERVICES

ELECTRICAL SYSTEM

- NEW Truma 100 watt solar panel
- 80 ampere/hour premium leisure battery
- Dedicated under floor leisure battery storage locker
- Electrical control panel with phone shelf
- 12v ambient and task lighting fittings throughout
- Ambient over locker lighting
- 12v shower cubicle lighting
- 230v power supply with up to four interior sockets
- USB sockets
- TV station with 230v/12v/aerial socket
- Domestic style consumer unit with dedicated access door
- Switch mode battery charger with 20 amp output
- RCD/MCD protection for mains electric system
- 25 metre mains connecting lead
- Status TV aerial
- Pre-wired for satellite and aerial connection (retailer fit)
- Pre-wired for rear view camera (retailer fit)

WATER AND HEATING SYSTEMS

- Truma combi 4E heating system with combined water and room heating
- User-friendly digital control panel with adjustable fan and water boost functions
- Dual fuel 4kw gas and 1.8kw electric power sources
- Whale Hi-Flo on-board water pump
- Pressurised hot and cold fresh water system
- Rigid pipe waste plumbing system
- 95 litre on-board fresh water tank with baffles and level sensor

ALLIANCE

- 93.5 litre external waste water tank with baffles and level sensor
- Thetford C-260 cassette toilet with integrated header tank
- Shower with ceramic ball mixer tap and Ecocamel shower head
- 'Granite Stone' finish fully lined shower cubicle with concertina partition door (59-2, 66-2, 76-2, 76-4, 76-2T, 76-4T)
- 'Granite Stone' finish fully lined shower wet room with partition curtain (70-6)
- Washroom hand basin with ceramic ball mixer tap

IOI KITCHEN EQUIPMENT

- Dometic 95 litre refrigerator with detachable freezer compartment
- Thetford Triplex combination oven and grill with a 3 gas burner hob
- Glass heat shield (59-2, 70-6)
- Branded 800 watt microwave oven
- Stainless steel square kitchen sink with swan neck mixer tap, washing up bowl, drainer and chopping board

SAFETY AND SECURITY

- AL-KO outriggers fitted to AMC chassis for enhanced floor strength
- 3-point seat belts on all designated travelling seats (76-4, 76-4T, 70-6)
- Steel frame seat base supports for all travelling seats (76-4, 76-4T, 70-6)
- Steel framed seat base tops with velcro base cushion fastenings for all designated travelling seats (76-4, 76-4T, 70-6)
- Steel framed structural bulkhead to support rear-facing designated travelling seats (70-6)
- 'Fix and Go' tyre repair kit
- Smoke alarm and carbon monoxide alarm

OPTIONAL EXTRAS

- **NEW** optional 'Wandsworth' soft furnishings
- Bespoke motorhome bedding sets to co-ordinate with soft furnishings (model specific)

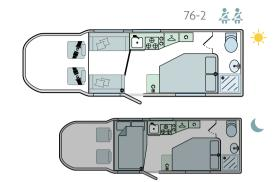
	59-2	66-2	76-2	76-4	76-2T	76-4T	70-6	
Cab	Peugeot Cab (Graphite)	Peugeot Cab (Graphite)	70-2 Peugeot Cab (Graphite)	Peugeot Cab (Graphite)	Peugeot Cab (Graphite)	Peugeot Cab (Graphite)	Peugeot Cab (Graphite)	
Peugeot Engine	160bhp/1997cc	160bhp/1997cc	160bhp/1997cc	160bhp/1997cc	160bhp/1997cc	160bhp/1997cc	160bhp/1997cc	
Engine Power	160bhp @ 3750rpm	160bhp @ 3750rpm	160bhp @ 3750rpm	160bhp @ 3750rpm	160bhp @ 3750rpm	160bhp @ 3750rpm	160bhp @ 3750rpm	
-	350Nm @ 1750rpm	350Nm @ 1750rpm	350Nm @ 1750rpm	350Nm @ 1750rpm	350Nm @ 1750rpm	350Nm @ 1750rpm	350Nm @ 1750rpm	
ngine Torque	Low Profile	Low Profile	Low Profile	Low Profile	Low Profile	Low Profile	Low Profile	
Chassis	AL-KO AMC	AL-KO AMC	AL-KO AMC	AL-KO AMC	AL-KO AMC	AL-KO AMC	AL-KO AMC	
hermal Insulation Grade	3	3	3	3	3	3	3	
Designated Travelling Seats	2	2	2	4	2	4	6	
Berths	2	2	4	4	4	4	6	C
Overall Body Length	2 5.985m/19'8"	2 6.593m/21'8"	4 7.571m/24'10"	4 7.583m/24'10"	4 7.571m/24'10"	4 7.583m/24'10"	o 6.955m/22'10"	MO
Overall Body Length	2.489m/8'2"	6.593m/218 2.489m/8'2"	2.489m/8'2"	2.489m/8'2"	2.489m/8'2"	2.489m/8'2"	6.955m/2210 2.489m/8'2"	
overall Habitation Width*	2.280m/7'6"	2.489m/7'6"	2.280m/7'6"	2.489/11/82 2.280m/7'6"	2.489m/7'6"	2.48911/82 2.280m/7'6"	2.280m/7'6"	
Overall Height	2.755m/9'0"	2.755m/9'0"	2.755m/9'0"	2.755m/9'0"	2.755m/9'0"	2.755m/9'0"	2.755m/9'0"	<u>59</u>
itted Awning Length	3m	3.5m	4m	4m	4m	4m	4m	
yre Sizes	215/70 R15 CP	215/70 R15 CP	215/70 R15 CP	215/70 R15 CP	215/70 RI5 CP	215/70 R15 CP	215/70 RI5 CP	
ITPLM	3500kg	3500kg		3500kg		3500kg	3500kg	
IRO	2680kg	2747kg	3500kg 2850kg	2895kg	3500kg 2992kg	2957kg	2940kg	
otal User Payload		2747kg 753kg	650kg		2992kg 508kg	2957kg 543kg		att all the
	820kg	-	-	605kg	-	-	560kg	
1ax Rec. Braked Trailer Wgt.	2000kg	2000kg	2000kg	2000kg	2000kg	2000kg	2000kg	- I
iross Train Weight	5500kg	5500kg	5500kg	5500kg	5500kg	5500kg	5500kg	
resh Water Tank	95L	95L	95L	95L	95L	95L	95L	
Vaste Water Tank	93.5L	93.5L	93.5L	93.5L	93.5L	93.5L	93.5L	States Carlos
as Locker Capacity**	2 x 6kg	2 x 6kg	2 x 6kg	2 x 6kg	2 x 6kg	2 x 6kg	2 x 6kg	1 - mail
I/S Front Single†	-	1.84m x 0.74m (6'1" x 2'5")	-	-	-	-	-	A PROPERTY OF
)∕S Front Single⁺	-	1.84m x 0.74m (6'1" x 2'5")	-	-	-	-	-	
ront Double [†]	2.08m x 1.34m (6'10" x 4'5")	2.09m x 1.84m (6'10" x 6'1")	2.09m x 1.30m (6'11" x 4'3")	2.10m x 1.30m (6'11" x 4'3")	2.09m x 1.30m (6'11" x 4'3")	2.10m x 1.30m (6'11" x 4'3")	1.82m x 1.01m (6'0" x 3'4")	and the second s
ear Double†	-	-	1.93m x 1.35m (6'4" x 4'5")	1.93m x 1.35m (6'4" x 4'5")	-	-	1.53m x 2.09m (5'0" x 6'11")	
J/S Rear Single	-	-	-	-	1.93m x 0.75m (6'4" x 2'4")	1.93m x 0.75m (6'4" x 2'4")	-	ALL STREET
O/S Rear Single	-	-	-	-	1.80m x 0.75m (5'9" x 2'4")	1.80m x 0.75m (5'9" x 2'4")	-	Steams -
Drop Down Double***†	-	-	-	-	-	-	1.81m x 1.21m (5'11" x 4'0")	

PAGE 26 www.baileyofbristol.co.uk

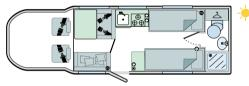
^Mirrors folded. *Inc marker lights. **Based on using Calor Propane gas bottles. ***Drop down double bed has a maximum load capacity of 200kg. [†]Measured from the widest point.

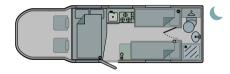
And the other designment of the local distance of the local distan

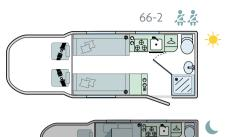
ALLIANCE



76-4T **& & & &**

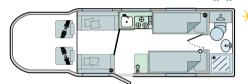


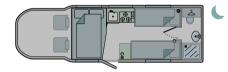




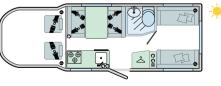


76-2T 🎎

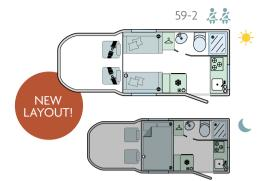




70-6

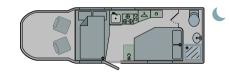














Hour Autograph your style...

Our flagship Autograph range offers the ultimate in style and practicality, ensuring you can take all your home comforts with you and make your home wherever you go.

With up to six travel seats and six layouts to choose from, the Autograph provides plenty of choice, ensuring you choose the model that's right for you.

Designed to be driven, each model is powered by the latest Peugeot 2.0 Hdi 160 bhp engine and the fully specified cabs ensure every detail has been carefully thought about to create an attractive and comfortable space for driver and passengers alike.

The ingenious design throughout the Autograph interior creates a real feeling of space and light, whilst the huge range of luxury features means the Autograph comes packed with everything you need to travel well.

6 LAYOUTS

2-6 TRAVEL SEATS 3500-4250KG CHASSIS





















Peugeot Sat Nav system

Dometic 145 litre tower refrigerator







Autograph



VEHICLE CONSTRUCTION

PEUGEOT BOXER CAB

- Peugeot fully compliant Euro 6 Boxer Cab supplied with a 3-year/100,000 mile warranty and 36 months Peugeot European assist cover
- Peugeot 2.0 Blue Hdi (High Pressure Direct Injection) 160bhp engine with 6-speed manual gear box
- 'Glacier' white cab with colour coded bumpers
- **NEW** alloy wheels as standard with premium branded tyres and tyre pressure sensors
- Remote central locking for cab and habitation door

CONSTRUCTION


- Ultra-low profile AL-KO AMC Chassis
- AL-KO AMC Chassis prepared for towbar fitment
- Alu-Tech bodyshell habitation area
- Supplied with a 6-year transferable bodyshell integrity warranty and a 3-year transferable manufacturer's components warranty*
- 4-year transferable extension to bodyshell integrity warranty available as a cost option (making 10 years in total)*
- 3-year transferable extension to manufacturer's component warranty available as a cost option (making 6 years in total)*
- BS EN-1646-1 Grade III classification for heating and thermal insulation
- European Whole Vehicle Type Approval
- Structural interlocking aluminium extrusion external framework with no external fixing points for additional strength and rigidity
- Upper body panels manufactured using superior bead application laminating technology for a stronger more consistent bond
- Upper body panels built using a timber free construction, incorporating a composite plastic internal skeleton, a high density polystyrene insulation and a GRP inner wall lining
- Upper body panels cloaked in a single sheet impact resistant GRP outer skin for extra durability
- Strengthened floor panel with GRP underside protection

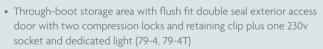
- **NEW** battery isolator
- Electric cab windows and heated wing mirrors with direction indicators
- Variable power steering
- Electronic Stability Program (ESP)
- Anti-lock braking system (ABS)
- Engine immobiliser
- Cab air conditioning and cruise control
- Driver and front passenger airbags
- Fully adjustable upholstered driver and passenger Captain's
- seats with twin armrests and integrated headrests

EXTERIOR FEATURES

- 'Aero Style' rear bumper and light pillars with LED road lights
- Fiamma F45S wind-out awning
- Dometic slim line flush fit habitation door with window, blind and bin plus a gas-strut assisted mechanism for smooth operation
- Dometic pleated full length door flyscreen
- Low level door step with non-slip mat and grab handle (model specific)
- Double glazed windows throughout
- Double glazed opening sky view over cab window with blind
- Large Heki roof light over front lounge (model specific) and kitchen
- Large Heki roof light located over rear lounge or bedroom
- Pleated flyscreens and night blinds to all principal windows
- Splash proof roller blinds for kitchen window
- Centrally mounted exterior gas locker compartment with flush fit double seal exterior locker door featuring heavy duty handles, two compression locks and retaining clip
- Propane/Butane en-route gas 30mb regulator mounted in gas locker compartment
- Underbed storage area with flush fit double seal exterior access door with two compression locks and retaining clip (75-2, 75-4)

- **NEW** Peugeot Sat Nav system
- Concertina windscreen and side window blinds
- DAB Radio with Bluetooth connectivity and 2 door speakers
- Two 12v sockets and USB connection point in storage locker
- Twin cup holders





- Through-boot storage area with flush fit large double seal exterior access door with two compression locks and retaining clip (79-6)
- Exterior 230v power inlet
- Exterior gas BBQ point
- Vision Plus satellite connection provision
- Fixing points for rear mounted cycle rack
- Diffuser at base of rear bumper for optional towbar fitment

INTERIOR FEATURES

- Bailey 'Mendip Ash' furniture finish
- Satin finish soft-close drawers with push button handles in kitchen • 110 ampere/hour premium leisure battery
- Satin finish locker doors and vanity units in washroom
- shelf (68-2, 75-2, 75-4, 79-4, 79-4T)
- Basalt stone finish kitchen and washroom worktop laminate

- (75-2,75-4, 79-4)

- comfort

- Textured finish durable floor vinyl
- Split section loose fit drop in carpets (50oz pile density)

FURNITURE AND SOFT FURNISHINGS

- Contemporary design high gloss dual finish overhead lockers
- 'Aero Style' overhead locker system with split level storage, gas struts, domestic style metal hinges and push open locker doors • Electrical control panel interface with USB socket and NEW phone
- Drop-down kitchen worktop extension (75-2, 79-4, 79-4T, 79-6)
- Domestic standard kitchen units featuring durable worktop surfaces and heavy duty drawers with positive catches
- **NEW** opaque white kitchen drawer fascias
- Premium quality fixtures and fittings in brushed steel finish
- Slide out bed boxes for easy bed make up
- Sprung beech bed box tops for additional comfort
- Drop down flaps on front bed box fascias (75-2, 75-4, 79-6)
- Deep-fill bed boxes with enhanced storage capacity (79-6, 75-2, 75-4) • Fixed double beds with gas strut assisted opening mechanism
- Fixed single beds with gas strut assisted opening mechanism (79-4T) Ceiling mounted mechanically operated Alu-Line transverse drop down double bed with sprung base (79-6)
- Floor mounted table with dedicated storage (79-4, 79-4T) • Wall mounted table with dedicated storage (75-4)
- Free standing and wall mounted table with dedicated storage (79-6) • Free standing table with dedicated storage (75-2)
- Foam filled upholstery with quality fabrics and high density filling • **NEW** Fibertek upholstery lining giving you 2x thickness for extra
- 'Grosvenor' soft furnishings with two scatter cushions, decorative window panels and roman window blinds
- Fully lined curtains in dedicated bedrooms (75-2, 75-4, 79-4, 79-4T)



ELECTRICAL SYSTEM

- Truma 100 watt solar panel
- Dedicated under floor twin leisure battery storage locker
- Electrical control panel
- 12v ambient and task light fittings throughout
- Additional ambient over locker lighting
- Additional low level task lighting
- 12v shower cubicle lighting
- 230v power supply with up to eight new design interior sockets
- USB sockets
- Up to two TV stations with 230v/12v/aerial sockets
- NEW Avtex 18.5" HD Digital TV with DVD/CD Player as standard
- **NEW** double arm swivel and tilt mount TV bracket as standard (79-4, 79-4T, 79-6)
- NEW 550 telescopic directional digital television aerial as standard
- Waeco reversing camera and screen
- Pre-wired for satellite (retailer fit)
- Switch mode battery charger with 20 amp output
- RCD/MCD protection for mains electric system

WATER AND HEATING SYSTEMS

- Alde Hydronic Compact 3020 programmable radiator heating syster with combined water heating
- Touch screen user-friendly control panel
- Dual fuel 3.4 Kw gas and 3 Kw electric power sources
- Programmable daily timer
- Panel radiator in washroom
- Panel radiator in living area (79-4, 79-4T, 79-6)
- Whale Agua smart II on-board water pump with Aguasource 'lay flat' filling pipe
- Pressurised hot and cold fresh water system and self-priming pump
- Rigid pipe waste plumbing system

- 93.5 litre external insulated water tank with baffles and level sensor
- Fresh water tank heater for winter protection and overflow
- 93.5 litre external waste water tank with baffles and level sensor
- 12v electric flush toilet with removable cassette on wheels
- Shower with ceramic ball mixer tap and Ecocamel shower head
- Fully lined shower cubicle
- 'Granite stone' finish shower cubicle with concertina partition door
- Pedestal washroom hand basin with ceramic ball mixer tap
- **NEW** ceiling mounted pull down hanging rail (model specific)
- Retractable clothes line (model specific)

KITCHEN EQUIPMENT

- Dometic 145 litre tower refrigerator and detachable full width freezer compartment
- Thetford Duplex XL combined oven and grill with electronic ignition and flame failure device
- Thetford dual-fuel hob with electric hotplate and 3 gas burners
- Branded 800 watt microwave oven
- Stainless steel square kitchen sink with swan-neck mixer tap. drainer and chopping board

SAFETY AND SECURITY

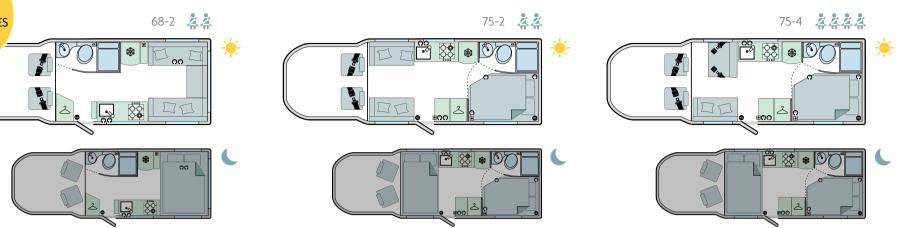
- AL-KO outriggers fitted to AMC Chassis for enhanced floor strength
- Ergonomically shaped rear travel seats (75-4, 79-4, 79-4T, 79-6)
- Steel frame seat base supports for all travelling seats (75-4, 79-4, 79-4T, 79-6)
- Steel framed structural bulkhead to support rear-facing designated travelling seats (79-6)
- 'Fix and Go' tyre repair kit
- Smoke alarm and carbon monoxide alarm

OPTIONAL EXTRAS

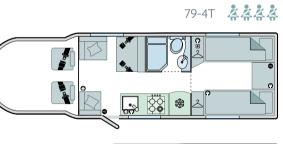
• Bespoke motorhome bedding sets to co-ordinate with soft furnishings (model specific)

	(0.2	75.0		70.4	70 /T	70 /
	68-2	75-2	75-4	79-4	79-4T	79-6
Cab	Peugeot Cab (White)	Peugeot Cab (White)	Peugeot Cab (White)	Peugeot Cab (White)	Peugeot Cab (White)	Peugeot Cab (White)
Peugeot Engine	160bhp/1997cc	160bhp/1997cc	160bhp/1997cc	160bhp/1997cc	160bhp/1997cc	160bhp/1997cc
Engine Power	160bhp @ 3750rpm	160bhp @ 3750rpm	160bhp @ 3750rpm	160bhp @ 3750rpm	160bhp @ 3750rpm	160bhp @ 3750rpm
Engine Torque	350Nm @ 1750rpm	350Nm @ 1750rpm	350Nm @ 1750rpm	350Nm @ 1750rpm	350Nm @ 1750rpm	350Nm @ 1750rpm
Roof Profile	Low Profile	Low Profile	Low Profile	Low Profile	Low Profile	Low Profile
Chassis	AL-KO AMC	AL-KO AMC	AL-KO AMC	AL-KO AMC	AL-KO AMC	AL-KO AMC
Thermal Insulation Grade	3	3	3	3	3	3
Designated Travelling Seats	2	2	4	4	4	6
Berths	2	4	4	4	4	6
Overall Body Length	6.794m/22'3"	7.509m/24'7"	7.509m/24'7"	7.988m/26'3"	7.988m/26'3"	7.988m/26'3"
Overall Cab Width [^]	2.489m/8'2"	2.489m/8'2"	2.489/8'2"	2.489m/8'2"	2.489m/8'2"	2.489m/8'2"
Overall Habitation Width*	2.422m/7'11"	2.422m/7'11"	2.422m/7'11"	2.422m/7'11"	2.422m/7'11"	2.422m/7'11"
Overall Height	2.769m/9'1"	2.769m/9'l"	2.769m/9'1"	2.769m/9'1"	2.769m/9'1"	2.769m/9'1"
Fitted Awning Length	3.5m	4m	4m	4.5m	4.5m	4.5m
Tyre Sizes	215/70 R15 CP	215/70 R15 CP	215/70 R15 CP	215/70 R15 CP	215/70 R15 CP	225/75 R16 CP
MTPLM	3500kg	3500kg	3500kg	3850kg	3850kg	4250kg
MRO	3049kg	3185kg	3145kg	3366kg	3392kg	3457kg
Total User Payload	451kg	315kg	355kg	484kg	458kg	793kg
Max Rec Braked Trailer Weight	2000kg	2000kg	2000kg	1650kg	1650kg	1750kg
Gross Train Weight	5500kg	5500kg	5500kg	5500kg	5500kg	6000kg
Fresh Water Tank	93.5L	93.5L	93.5L	93.5L	93.5L	93.5L
Waste Water Tank	93.5L	93.5L	93.5L	93.5L	93.5L	93.5L
Gas Locker Capacity**	2 x 6kg	2 x 6kg	2 x 6kg	2 x 6kg	2 x 6kg	2 x 6kg
Front Double [†]	-	2.15m x 1.30m (7'1" x 4'3")	2.20m x 1.30m (7'3" x 4'3")	1.70m x 1.02m (5'7" x 3'4")	1.70m x 1.02m (5'7" x 3'4")	1.70m x 1.02m (5'7" x 3'4")
Rear Double⁺	2.12m x 1.56m (6'11" x 5'1")	1.90m x 1.30m (6'3" x 4'3")	1.90m x 1.30m (6'3" x 4'3")	1.90m x 1.40m (6'3" x 4'7")	-	2.12m x 1.58m (6'11" x 5'2")
N/S Rear Single [†]	-	-	-	-	1.92m x 0.76m (6'3" x 2'6")	-
O/S Rear Single⁺	-	-	-	-	1.84m x 0.76m (6'0" x 2'6")	-
Drop Down Double***†	-	-	-	-	-	2.01m x 1.25m (6'7" x 4'1")

Autograph



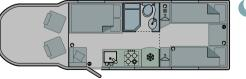
79-6 **4444**

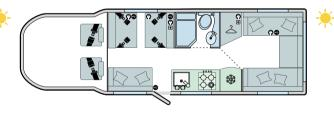



79-4 **444**

¢ک

...







A LITTLE BIT ABOUT BAILEY

It's a big **family** adventure that's been going for over 70 years!

We've come a very long way since 1948 and are delighted to say that we're still a family run business. Needless to say, we're constantly investing in better ways to manufacture the caravans and motorhomes you love, so you can holiday your way whenever you choose.

The Bailey journey began in 1948, when Martin Bailey built caravans in his garage in South Bristol. His first caravans struck a chord with holidaymakers across the UK and Bailey became a thriving family-run business.

Since those early days, we've helped tens of thousands of families get out there and create some lasting memories to treasure. We are still run by people that are equally as passionate about helping to create the perfect holiday for you.

Through our wealth of experience in caravan production and design, we're inspiring a whole new generation of people to enjoy their holiday, their way!

gratefully RFCFIVFD.

We are very proud to add this award to our collection.

WE ILLST WANT PEOPLE TO

MOTORHOME HOLIDAYS

AS MUCH AS WE DO!

Nick Howard.

Managing Director.

ALU-TECH MEANS YOU

One of the most important developments in the recent history of leisure vehicle design happened ten years ago when Bailey introduced their patented Alu-Tech construction system. Prior to this basic leisure vehicle design had not changed for three decades and whilst it had served us well in that period it was not without its drawbacks. Consequently, Bailey asked "is there a better way?"

The result of the most comprehensive development programme the industry has ever known, Alu-Tech heralded a completely new approach to bodyshell construction. Using a unique interlocking aluminium framework to clamp the body panels together, Bailey created a shell that was so much more robust and durable than anything that had gone before.

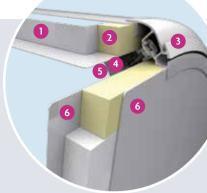
A significant reduction in the number of external joints and fixing points along with the use of timber-free components





in the upper bodyshell panels also provides greater protection against the elements. Whilst thicker, fuller insulated panels, cloaked in impact resistant GRP (Glass Reinforced Plastic) massively improves the thermal performance of the bodyshell making the motorhomes genuine four-season vehicles. And when you consider that all these benefits of ownership have been achieved without a weight or cost penalty you can begin to see why the Alu-Tech construction system is so unique. 1. Polystyrene core

- 2. Composite plastic extrusion
- 3. Alu-Tech rail
- 4. Structural fixing bracket
- 5. Alu-Tech rail insulation
- **6.** GRP (glass reinforced plastic) outer and inner skin



How is Alu-Tech better?

1. Increased strength and durability...

giving you greater protection against the elements to keep you comfortable, safe and secure all year round.

2. Improved insulation...

keeping you warmer in the winter and cooler in the summer allowing you to holiday wherever and whenever you want.

3. Improved protection...

greater resistance to the elements increases the longevity of the vehicle and provides additional peace of mind to the owner.

4. Lighter bodyshell...

making Bailey motorhomes accessible to a wider range of drivers and making it more economic to own.

5. Better balanced bodyshell...

makes the motorhome inherently more stable enabling it to take even the most demanding journeys in its stride.

6. Cost neutral improvements...

all of the benefits of Alu-Tech come at no extra cost to the customer.

To date, 60,000 Bailey leisure vehicles have been built with this fully patented technology and are currently being used and enjoyed around the world.

TESTED TO THE

On the dusty roads of Europe and Asia, the dirt roads of Australia and the snow and ice of the Arctic... Our motorhomes are proven to perform whatever the weather.

Last year, we took two caravans and a motorhome and drove through 21 countries in 21 days covering some 5,000 miles.

#bristanbul

We are passionate about the performance of our products, which is why we go to great lengths to ensure that every aspect of their design is thoroughly evaluated before they go on sale. By concentrating on fewer but more significant new product launches we can push our vehicles harder, further and longer during the assessment process. This allows us to continually set industry performance standards.

All new ranges, for example, are subjected to cold chamber testing in temperatures as low as -15 degrees centigrade where, working with our heating system suppliers, we achieve the best possible results in thermal insulation classification.

Full structural evaluations are carried out when required through a series of accelerated life tests at the international renowned Millbrook Proving Ground. This creates conditions far in excess of what a motorhome is likely to encounter in its lifetime.



Simulated track testing is one thing but we believe that nothing actually beats putting your products through their paces yourself in challenging real-life situations. Which is why in 2015 we took two Alu-Tech caravans on a 3,500-mile journey through the centre of the Australian Outback. During the two-week trip they stood up to everything the elements could throw at them and proved they could hold their own in even the toughest conditions.

Buoyed by this success, in 2017, we embarked on another marathon endurance test, this time with two caravans and a motorhome on a 5,000-mile trip to Northern Finland inside the Arctic Circle. The circumstances there could not have been more different from those in the Red Centre of Australia, but

and the second s

once again they took everything in their stride, proving that they are genuine 'go anywhere' and 'do anything' vehicles.

With two triumphant expeditions under our belt, last year we decided to set a third monumental durability test. Wanting to truly test our vehicles durability, we travelled relentlessly across two continents, achieving a total of 21 countries within 21 days without respite. The vehicles proved more than capable for our epic Intercontinental caravan and motorhome adventure. You can see much more at #bristanbul.

To see the UK's toughest motorhomes in action on these exciting expeditions, why not visit our website at **www.baileyofbristol.co.uk**



MANUFACTURING IN BRISTOL We're leading the way



Our on-site replenishment centre.



Our advanced chassis assembly area.

At Bailey, we are one big family. We have been building Bailey leisure vehicles here in South Bristol since 1948 and are now very much part of the local community. The majority of our employees live nearby and have been with us for a long time (average length of service is actually 12 years). As a result, our workforce possess the necessary skills and experience to successfully manufacture a complex range of caravans and motorhomes in the same plant. All full-time technicians are salaried to ensure everybody working here is focussed on quality as well as quantity. Whilst a product is only as good as the people behind it, it is important that they have the tools to do the work required. Consequently, over the past twenty years in particular Bailey has invested heavily in its South Liberty Lane production facility, to the extent that it is now widely regarded as one of the most advanced in Europe. Central to this was the installation of the UK's only mechanised assembly line, which improves both the speed and accuracy of the production process.

Not wishing to rest on our laurels however, we have recently taken the bold decision to completely re-develop our existing



14.5-acre site over the next five years to push UK leisure vehicle manufacturing to the next level. The relocation of our Prima Leisure (Bailey parts) operation to North Bristol and our Large Panel Laminating Plant (where we produce the caravan sides, ceilings and floors) to North Somerset means we have cleared the space for building work to begin. In 2016, phase one of the programme was completed with the construction of a purpose-built Replenishment Centre which allows us to house the thousands of components required to create our caravans and motorhomes under one roof.

Our Large Panel Laminating Plant has moved to North Somerset.



Our Prima Leisure operation is now located in North Bristol and is (we believe) the best of its kind.



confident...

...that with this investment, along with the continued support of our loyal workforce, Bailey caravans and motorhomes will remain a familiar sight on parks and pathways across the country for many more years to come.

PARTS AND ACCESSORIES



The home of Bailey Parts



Be **prepared** for every journey.

Once you're the proud owner of a Bailey caravan or motorhome, you'll want to add some finishing touches like an awning, bedding set or barbecue. Find everything you need at PRIMA Leisure.

Our online shop is an open door to our aftersales service, allowing you to easily find exactly what you need. Search for specific parts by vehicle make and model and browse our expanded category range on our bespoke website. You can buy online 24/7, get your items delivered or opt for click and collect at our Bristol store.

Everything you need for your caravan or motorhome is just a click away...



Shop 24 hours a day, 7 days a week

Click and collect at our Bristol store

t at Next day re delivery available













THETF RD Loving leisure

Crocs[®]









HOW TO BUY A BAILEY...

Closer than you think.

The next step is to find out a little bit more. We have a network of approved retailers across the country that we trust to sell our motorhomes. We choose to work with partners who we believe to be the best, so by visiting your nearest Bailey retailer you can be sure you'll be talking to an expert.

Experience Bailey for yourself

There you'll be able to view a wide choice of both new and pre-owned Bailey motorhomes*, in which you can spend time in order to decide what model best suits your needs.

The Bailey warranty

When you're buying a new Bailey, your motorhome will come with all the reassurance of our manufacturer's warranty. Your motorhome's bodyshell is covered with a 6-year integrity warranty, while other parts and components are covered for up to 3 years**. Whether you're new to motorhomes or you're a seasoned traveller, that gives you some excellent peace of mind when you're out on the open road.

When it comes to making the final decision, there are various finance options available to you, in order to make your purchase more affordable. Feel free to ask at your local retailer if you'd like to know more.





*Subject to availability **Terms and conditions apply. Please refer to www.baileyofbristol.co.uk for more details